





Heavy duty hook attachment Ruggedness and durability in all applications

Break the boundaries in performance, safety and neatness

1 1 2

an analysis distant and

MFEITATI.



Ergonomic control station engineered for maximum operator comfort and ease of operation

Dynamic Load Diagram

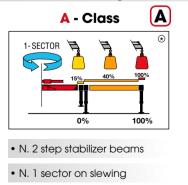


Improved efficiency Easy to use **Optimised safety**

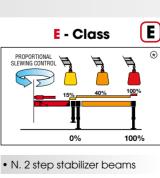
Crane lifting capacity always under control in all stabilizer positions.

After the truck has been stabilized, the operator selects the load weight to be lifted. The display shows the permitted crane outreach based on the truck stability and load selected.

Crane control system



• Mono-area pressure limit



Proportional slewing control

• Truck side independent

(*) The percentages present in the pictures are merely examples and they have no bearing on the cranes' real lifting capacities. The cranes' real lifting capacity will depend on truck's stability

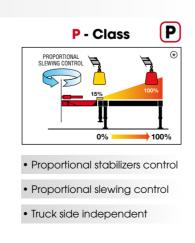
Magic Touch



Easy to start and close Save time Increased productivity and safety

Crane Automatic folding/unfolding.

This system allows the operator to unfold the crane to a working position and fold the crane from any position to transport position by pressing a single button on the radio transmitter or display.



Human machine interface

(\mathbf{L}) **Briaht Led panel**



Available for the entire range till 28 tm. Highly user-friendly design, with buttons and LED lights. Dedicated led lights to identify the positon of each stabilizer. New 3-digits display has been added to inform the operator about alarms and errors.

Crane controls

M Manual control



Crane with manual sequential controls have levers mounted on both sides of the crane. At each control station, the orientation of the controls can be the same up to down or left to right.

High-tech development



strength, weight and speed



Functional Aesthetic





Forged double linkages on column and 2nd boom

Intelligent Display 4.3"



Up to 6 languages available. Full color new display. Offers more information and data compared to the LED Panel. The graphic design and intuitive menu guide the operator and service technician to all the functionality information, statistics and perfomances.



precision.

Top Protection

- High value retention - Top reliability

Hex Deck cover on base







Up to 16 languages available into the software. Top choice available for the range. Data statistics and crane management, all included into a 7" TFT monitor giving to the operator a higher level of awareness of the crane.

Each transmitter is equipped with 8 ergonomic proportional levers (6 for Scanreco mini) to control up to 8 functions of the crane. Using two hands, the operator can move 2-3-4 functions at once. This ensure more speed in loading or unloading operations with high



(G)

Top visualization on 3" graphic display on the remote transmitter. Improved crane data visualization and crane control. Top level class of offer in the range.





- Easy to start and close - Save time - Increased productivity and safety



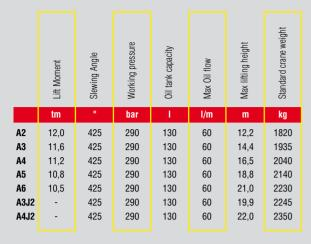
High volume oil tank made in sandwich-structured materials (PEX and PA6)

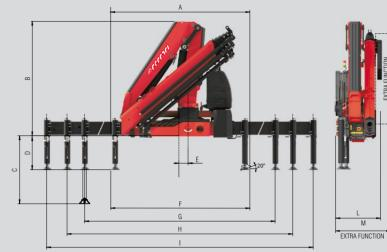


Robust column design and hoses cover

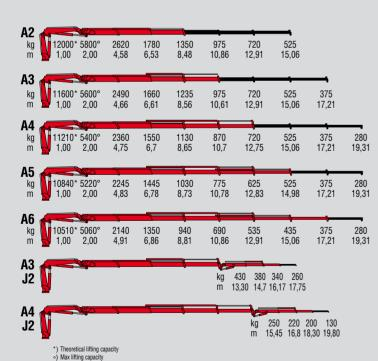


7131C Technical data





				1			
	A2	A3	A4	A5	A6	A3J2	A4J2
Α	2450	2450	2450	2450	2450	2450	2450
В	2330	2330	2330	2330	2330	2450	2500
C	1362	1362	1362	1362	1362	1362	1362
D	670	670	670	670	670	670	670
E	160	160	160	160	160	160	160
F	2445	2445	2445	2445	2445	2445	2445
G	4200	4200	4200	4200	4200	4200	4200
Н	5400	5400	5400	5400	5400	5400	5400
I	6600	6600	6600	6600	6600	6600	6600
L	817	817	817	890	890	940	940
М	960	960	960	1020	1020	-	-



Standard

- Designed in accordance with EN12999+EN13849
- Design class: HC1-HD4
- Cross controls
- Load limit device
- Flanged valves
- Oil tank
- Manually extendable stabilizers
- Internal stabilizer pipes Fixed stabilizer cylinders
- Swivel stabilizer foot
- Centralized greasing system
- EQS Extension Quick System
- SDV Smooth Descent Valve
- Red Power
- A Class Crane Control System (CE)
- LED panel Human Machine Interface (CE)



Recommended truck M.T.T. ton 12 - G,V.W. ton 12

With 3 tm fly Jib



One model, many applications

Brick handling application



Waste handling application



Construction



application

Fence posts, poles and landscaping application

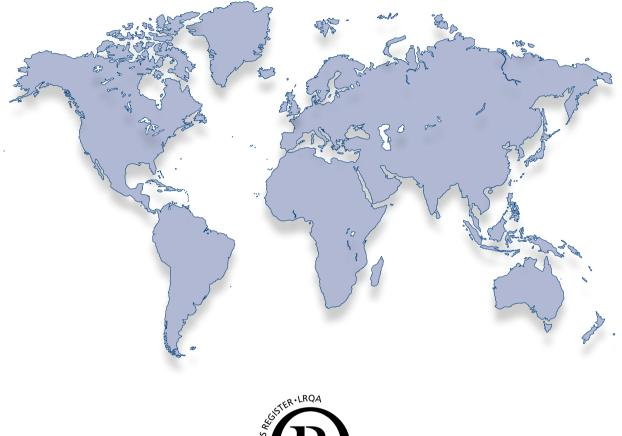


With winch











Quality and environmental certified



F.IIi FERRARI

Via Einstein, 8 42028 Poviglio (RE) Italy Tel. +39 0522/486308 Fax +39 0522/486330 info@flliferrari.it marketing@flliferrari.it www.flliferrari.com Dealer

Data, descriptions, and illustrations pertain only and uniquely to models sold at the time of printing of this brochure. After the date of printing, this information is purely indicative and not binding upon Filli Ferrari. Future modifications are solely at the discretion of Filli Ferrari and are always in compliance with applicable and pertinent safety standards. To obtain updated data, descriptions, and illustrations, contact the manufacturer or your reseller. Granes manufactured and/or marketed by Filli Ferrari.